

SEU Journal of Science and Engineering, Vol. 13, No. 2, December 2019

Bahar Uddin Mahmud^{1,*} and Afsana Sharmin²

¹Department of Computer Science and Engineering Feni University, Feni, Bangladesh ²Department of Computer Science and Engineering Chittagong University of Engineering and Technology (CUET), Chittagong, Bangladesh

Abstract

In this paper, a survey-based and Apriori algorithm are used to analyze the several impacts of harassment among several age groups. Also, several factors such as frequent impacts of harassment, most vulnerable groups, women mostly facing harassment, the alleged person behind harassment, etc. are analyzed through association rule mining of the apriori algorithm and FP Growth algorithm. Then a comparison of performance between both algorithms has been shown briefly. For this analysis, data have been carefully collected from all ages.

Keywords: Impact analysis, Harassment, Association rule mining, Data mining, Apriori, FP Growth.

I. Introduction

In recent years, it is noticed that women are doing progress in every sector of society. Their involvement in every field such as education, job market, social work, etc. is increasing at a remarkable rate. For the last several years the government is trying its level best for the advancement of women in every sector by doing much research works and activity and funding several organizations to motivate women. Although women's involvement in several fields is increasing the big concern is they are facing several barriers in their advancement and it is not surprising that sexual harassment is one of them. In Bangladesh, harassment against women especially students is a common phenomenon and it is increasing. The unwelcome instructions of sexual behavior that could be expected to make someone feel offended, ashamed, or intimidated is defined as sexual harassment. It can be physical, verbal, or written. The term sexual harassment came in a 1908 Harper's Bazaar edition where several women who have dealt with sexual harassment wrote their experiences. At that time, many of the published letters discussed several bitter experiences of sexual harassment. Sexual harassment is some sort of behavior that demeans and humiliates an individual based on sex. It is more likely true that Women are the main victims of sexual harassment as they are considered threats to male status. It is found that women who perform in stereotypically masculine ways (e.g.,

assertive, dominant, and independent) are more likely to experience harassment.

I.A Definition of Sexual Harassment

Formally sexual harassment is related to harassment that includes unwelcome or inappropriate rewards in exchange for some sort of sexual favors (M. A. Paludi et al., 1991). Sexual harassment includes a range of actions such as physical conduct, verbal conduct, or non-verbal conduct. The word unwelcome Behavior is some sort of critical word. In some circumstances, a victim may agree to participate in sexual or unwelcome activity although it is considered to be offensive and questionable. It generally depends on several situations whether the person welcomed a request for sexual activities such as date, sexual comments, jokes, etc. So it completely depends on the victim whether they consider it unwelcome or not (H. B. Philips et al., 1991) . Harassment can occur in any place like in the workplace, educational institute, public place, public transport, etc. and women of any ages could be the victim of harassment (K. F. Maria et al., 2017)

I.B Situation of Sexual Harassment

Sexual harassment can occur in any place such as at own homes, educational institutes, public places, public transport, via social media, workplace, etc. It is often found that the perpetrator has some sort of authority or power over the victim. The criminal can be of anyone such as family member, friend, co-worker, authority from schools and colleges, casual romantic partner, neighbor, the boss from the workplace, etc. Harassment can occur in various places and it could occur multiple times depending on several circumstances. And it is found that due to frequent interaction online, nowadays online harassment increasing at a high rate. 2014 PEW research statistics show that on online harassment, 25 percent of women and 13 percent of men between the ages of 18 and 24 have experienced sexual harassment while they are using social media or use another online media for several purposes (M. Duggan, 2017).

I.C Impact of Sexual Harassment

There are wide ranges of impact on victims due to sexual harassment. several kinds of the incident the victim encountered after sexually harassed such as anxiety, sleep disturbance, intense fear, depressions, ongoing guilt, avoidance behavior, disrupted work-life, headaches, and many more. There is a strong association between workplace sexual harassment and physical harm (C. Harnois et al., 2018). The degree of psychological effect depends on the type of harassment and other circumstances. Both psychological and health effect can occur to a person who faced harassment. Some of the effects that occur are a nightmare, shame, guilt feeling, anger, violence towards the perpetrator, losing confidence, isolation, etc. Even sometimes the victim is forced to stop his/her regular activity due to harassment.

I.D Sexual Harassment in Bangladesh

Despite several initiatives and action sexual harassment is one of the burning issues in Bangladesh and one particular gender are the main victim of this activity. Rapid economic growth brings several opportunities for women to expand their potential in many sectors and women's participation in the job market, social work and other sectors is an increasing rate. Moreover, the government's several initiatives create among people consciousness about female education and it shows that the literacy rate of the female is notable although less than male. According to the world economic forum Global Gender gap Index, Bangladesh has improved a lot in the scene of discrimination in some fields like the education sector, health sector, etc but it is a matter of sorrow that the incident of sexual

harassment against women is increasing in rapid growth (S. Khatun, 2019). Reports and reports from several organization show how severe the current situation is now. About 64 percent of young girls experienced sexual harassment in public places. Statistics show that young girl is more vulnerable to sexual harassment. Due to the growth of internet users, reports say young girls increasingly falling victim to online harassment and abuse(R. Manjoo, 2014). Overall 84 percent of women continuously facing harassment in Bangladesh and it could be anywhere like streets, workplaces, job places, etc (A. J. Begum, 2018). Women are one of the major employees in the readymade garments sector in Bangladesh. There are several reports of harassment against working women and it shows how severe the condition is. about 63percent of garments working women have faced verbal harassment, above 60 percent said about psychological harassment 24 percent talked about physical harassment, and 11 percent about sexual harassment. Another survey report says about 80 percent of women faced sexual harassment at work and it affects their regular life very badly (J. Pudelek, 2019). Sexual harassment in an educational institute is increasing at an alarming rate and the nature of the harassment is shockingly severe. About 76 percent of higher education female students have talked about their sexual harassment in post-secondary institutes and about 45-55 percent of women faced harassment since the age of 15. The school-going student is more vulnerable to sexual harassment, especially female students. and it is shown that the perpetrator behind this incident could be a teacher or any employee from the school.

I.E Purpose of the Work

There are lots of research and activity over the few decades to find out sexual harassment-related issues. There is a lot of research work that identifies several issues individually ignoring the overall scenario. Some research work shows health issues related to sexual harassment aging some talk about another impact. Some research has been done to find individual sector scenario. In this paper, we tried to cover several facts related to sexual harassment such as finding the frequent impacts of harassment and finding the age group who are more vulnerable to harassment. We have tried to show a strong association between several impacts of harassment and have shown the association between several parameters via machine learning approaches also have shown the performances of several association rule mining algorithms.

II. Related Work

Many research works have been done and many more are continuing to find out several aspects of sexual harassment against women. One of the major concern of women is some sort of depressive symptoms due to due to several factors (H. Z. Dahlqvist et al., 2016). (Therese Skoog et al., have discussed several dimensions of 2019) sexual harassment such as victimization, perpetration, impacts, risk during the transition from childhood to adolescence which is a very vital period of psychological development. In Bangladesh, females aged under 18 are the most vulnerable group facing sexual harassment frequently. School and colleges going girls are frequently facing sexual harassment and most of the time it remained unknown. As a conservative country, most of the time women do not share their occurrences with others and face the consequences and effects alone which makes the situation riskier for them. (K. F. Maria et al., 2017) have discussed the degree of depressive symptoms due to sexual harassment in the workplace. It shows the degree of impact is more when harassed by a superior one in office than by customers. (F. Begum et al., 2011) have discussed several aspects of garments worker's sexual harassment and more surprisingly young women are the main target of harassment. (B. Sivertsen et al., 2019) have discussed several types of sexual harassment faced by colleges and university-going female students in Norway and the most common forms of sexual harassment are comments about your body, unwanted touching, grabbing, hugging, kissing, etc. And it is more likely the same here in Bangladesh and in some cases, it is a more severe condition here. (M. Z. AHMED, 2014) has shown several forms of sexual harassment from the perspective of private and public universities and according to statistics it is found that not only the fellow students but also good numbers of teaching staff are involved in this incident. There is a long list of impacts that have been listed because of harassment. Sexual harassment has great economic impacts on working women and there is a huge psychological impact too (H. Mclaughlin et al., 2018). (J. M. Wolff et al., 2018) discussed relations

of sexual harassment and psychological distress such as anger, depression, etc and found a strong correlation between several impacts and sexual harassment. In contrast, research by (T. K. Kim et al., 2017) on female military personnel of the Republic of Korea Armed Forces shows that Mental trauma is one of the great consequences of harassment and the unmarried group is more vulnerable. Although there is some contradiction in various methods of finding the consequences of sexual harassment. There are discussions on several consequences of the occurrences like lower job/academic performance, anxiety, absenteeism, drug and alcohol abuse, and at the most extreme suicide that is some impact reported. Although it is shown that occurrences of some impacts are closely related to the geographical area of victims also. Several reports say that in Bangladesh the extreme impact is a suicide attempt or commit suicide of the victims. In the FRA (2014) study women reported feeling anger, annoyance, embarrassment, shame, and fear. Over the longer term, women experienced feeling anxious, having difficulties in vulnerable, relationships, and with sleeping, and, in some cases, being depressed.

III. Survey and Sampling

The survey is one kind of observation technique that generally apply to a group of people to get an overall idea about their feelings opinion on a particular matter. Survey has several uses in a different field. The survey method was used in several fields depending on the requirement. Its goal could be limited or widespread. To analyze the behavior of particular human beings psychologists often survey a particular group of people. Government survey to find several issues related to common people and survey to find existing problems and public opinion. It is a great way to have an overall idea of mass reaction. Technology is growing faster and several technological tools make life easier. The medical health sector uses survey methods in greater numbers than others. Nowadays physician, nurses, therapist use several survey technique to find patterns of clinical problems (M. L.Williams, 1997, J. Han et al., 2001) Sampling is one of the vital parts of a survey and before doing sampling several issues must have been taken in consideration.

Sampling refers to a group of people among entire population and sampling reduces the cost and time of the survey.

III.A Survey Design

Survey design has several methods or techniques based on requirements. There should be a proper survey method and proper planning for sampling. Depending on the requirement a survey created with a particular number of is questions. predetermined Moreover. The comparison of attitudes of different people, as well as their attitude changes, can be made through the survey. A good sample selection plays a vital role because it represents the overall population. Survey research could be both quantitative and qualitative or sometimes using both techniques Social and psychological field is the most common field where surveys frequently used because the survey is mostly popular for analyzing human behavior (Singleton and Straits, 2009).

III.B Sample Selection

Sample selection is one of the essential parts of survey research and both cost and time are related to sampling. There are good numbers of sampling techniques that include probability non-probability sampling, sampling, etc. Probability sampling again has several types such as Simple Random Sampling, **Systematic** Sampling. Sampling. Stratified And also Nonprobability sampling methods include some types such as convenience sampling, quota sampling, and purposive sampling. Probably sampling has its characteristics such as every element must be defined as a known nonzero probability of being sampled and there might be some random selection on some points. Nonprobability sampling refers to the selection of a population from a particular area and there is a huge chance that some elements or some area would be completely ignored. All sampling has its individual uses depending on several factors. Factors like behavior and quality of the sample, Availability of supporting information, requirements, accuracy required, detail analysis, expenses, and other issues.

III.C Data Set

After the collection of data, it is organized according to the research requirement. The data set is separated according to age group and age when first experienced harassment. As both of these data is important to find out the several impacts of sampling of these data is crucial. Overall data is divided into several categories based on ages of facing harassment such as under 18, 18-24, 25-34, 35-44, above 45. Also, other parameters of data such as details about perpetrators, location of harassment take into the note to find several sides of the survey. It is important to sample data wisely to get more accurate results. As all ages group consider for the analysis, it is expected that the results will be more accurate. Fig. 1 shows the visual representation of the collected data.

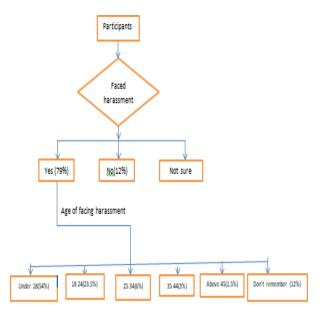


Figure 1: Flow diagram of the collected data

III.D Data Collection

Data is collected through a questionnaire both online and offline. In the time of data collection, our main concern was diverse data from several parts of Bangladesh. The diversity of participants was needed for quality research. our target group was women of different ages. we asked them several questions related to sexual harassment such as impacts of harassment, who is involved in harassment, the major location of harassment, their awareness about the help center, etc. Before collecting our data we carefully consider both the demography and geography of subjects in a balanced way. We have organized the data age wise in (Table. 1) as our goal is to analyze impacts by age.

Total participants 2100			
Age of facing	Participant		
harassment	distribution		
>18	1169		
18-24	577		
25-34	180		
Above 35	154		
Don't remember	220		

Table 1. : Different age group facing harassment

IV. Association Rule Mining

Initially, association rule mining was one of the popular techniques to analyze the associative pattern of market basket data. This type of analysis helps several big retailers and chain shops to design their product selling strategies based on customer's buying behavior. This technique applies to transactions where transaction consists of a set of items purchased by the customer. After that association, rule mining techniques become popular with many other domains such as genetic data analysis, credit card fraud detection. In every domain, data is analyzed to find the pattern and frequent set of data. There is many association rule mining algorithm in the data mining field. Two of them are Apriori and FP-growth. Apriori follows a breadth-first-search strategy while FP-growth follows a depth-first search strategy.

V. Methodology

The following steps have been followed to figure out the expected output.

1. Preprocessed the raw data and convert the raw file into .csv format.

2. Sorting the data as our system requires.

3. Applied Apriori algorithm-based approach to analyze the impact.

4. Applied fp-growth algorithm-based approach to finding frequent itemsets.

5. Made comparison between apriori approach and fp-growth to analyze the performance based on our collected data

V.A Apriori algorithm-based classification

For a big volume of data to find out hidden and targeted patterns data classification techniques are much needed(G. Shankar *et al.*, 2013). The data mining technique is to find out patterns of data in huge databases which helps to gain knowledge about the data and make the decision (R. Agrawal et al., 2019). Data mining task could be automatic or semiautomatic analysis and apply on large quantities of data to find out an unknown or interesting group of data records that are known as cluster analysis, abnormal records are known as anomaly detection and frequent data in records known as association rule mining Association rule mining technique of Apriori algorithm is one of the important mining technique in the data mining field. Association rule mining is a powerful technique to find out relationships among several datasets in a large database and extract more frequent data set based on given conditions. It generally correlates one set of an item with other sets of the item in the database. a minimum support threshold and a minimum confidence threshold, find all the rules in the data set that satisfy the specified support and confidence thresholds. Let I be a set of items, D be a data set containing transactions (i.e, sets of items in I), and t be a transaction. An association rule mined from D will be of a form $X \rightarrow Y$, where X, $Y \subset I$, and $X \cap Y = \emptyset$. The support of the rule is the percentage of transactions in D that contain both X and Y. The confidence is, out of all the transactions that contain X, the percentage that contains Y as well. Confidence of a rule can be computed as support $\{X \cup Y\}$ ÷ Support $\{X\}$. The confidence of a rule measures the strength of the rule (correlation between the antecedent and the consequent) while the support measures the frequency of the antecedent and the consequent together. An iterative approach known as levelwise search used by apriori and prior data are analyzed to get later frequent itemsets of data such as K-itemsets are used to find out (K+1)-itemsets. All nonempty subsets of a frequent itemset must also be frequent. There is a two-step process in the Apriori algorithm first one is The Join step and the second one is The Prune step. Join step denotes that to find further frequent itemset suppose LK, a set of candidate K-itemsets is generated by joining Lk-1 with it and it is denoted as Ck. Suppose to find itemsets L3 we have to consider all L3-1 itemsets and join with L3. Prune step denotes to reduce the size of the set of candidates Ck. Ck is a superset of Lk-1. That means itemsets in Ck may or may not be frequent but all frequent sets are in there. Now after getting frequent itemsets we have to generate strong association rules. Those are the

strong association rules that satisfy both minimum support and minimum confidence. From minimum support, we will get frequent itemsets. Here is the process of how to deal with constraint minimum confidence For getting association rules we follow the following steps: All nonempty subsets s of frequent itemsets 1 must be generated. For every nonempty subset s of l, output $s \Rightarrow (l-s)$, if supportcount(1)/supportcount(s) >= minconf(1),

where minimum confidence is given a threshold value.

V.B Impact classification based on age

We have collected a total of 2100 data from across the country of different ages. the raw data file then refines through several categories and is converted into .csv format to make compatible with our software. The .csv file is converted in a more comfortable format to run the program. Data is formatted in such a manner that every single response is sorted on a list with the items commaseparated and removing the new lines and make a new list in .csv format. Firstly the apriori algorithm is used to find a frequent list of impacts among several impacts. And then association rules are generated using minimum support and confidence. Suppose minimum support for every impact is 200 and minimum confidence is 40 percent. Frequent sets have generated using minimum support and minimum confidence. At first, read the .csv file and generate it as a python list format. Data has to be sorted as per requirements. Now all elements have been visited and made a count list of all elements and store in a dictionary. Now the comparison between the support count of all elements with minimum support has been made and store the new data in another dictionary and finally made a set called L1() to avoid repetition.

V.C Experimental Works

Several python libraries were used such as pandas, numpy, .csv, etc for the experiment. Below the explanation of our algorithmic approach has given :

- i. List generation of each item C1(): Read the data from .csv file and made a list of it then counts of all individual data have been stored in a dictionary.
- ii. Generation of 1 frequent itemset - L1(): After listed out all items now all counts

are compared with minimum support and the values had support greater than the support threshold stored in a new dictionary.

- Generation of 2 frequent itemsets-C2(): iii. Now the system automatically traversed through all itemsets of C1 to find 2 itemsets that are identical.
- iv. Generation of L2(): all itemset found in C2 further check if they exist in an individual itemset then they are added to list L2 and then thresholded by minimum support. And then a function was used to find the length of all 2 frequent itemsets.
- Generation of L2(C2, data): C2 < L2 < v. L(length of individual 2 frequent items The process repeated for 3 and more frequent itemsets and every time generate a new dictionary by appending the old dictionary values and comparing with a threshold value
- Association rules generation(): now for all vi. frequent items in the final list generated their total support and all combination of frequent items have been considered by splitting between the left and right manner generated support and of these combinations. If total support/combination support is greater than the minimum confidence value, these are added to the list of rules and finally, an output file of rules was generated. Table. 2 and Table. 3 represents the data with total support and data with minimum support respectively.

Total participants 2100			
Attribute	Support <i>count</i>		
Anxiety	1060		
Intense fear	618		
Ongoing fears	860		
Ongoing guilt feeling	168		
Depressions	837		
Sleep disturbances or Nightmares	420		
Avoidance behaviors	84		
Headaches	168		
Disrupted work life	419		
Face difficulties with communication	309		
intimacy and enjoyment of social	287		
activities			
Degradation of performances in study	508		

Table	e 2:	S	upp	oort	co	unt o	f attributes	
	Ē							

or work	
Under 18	1169
18-24	577
25-34	180
Above 35	154
Don't remember	220

Table 3: Minimum support count

Total participants 2100			
Attribute	Support <i>count</i>		
Anxiety	1060		
Intense fear	618		
Ongoing fears	860		
Depressions	837		
Sleep disturbances or Nightmares	420		
Disrupted work life	419		
Face difficulties with communication	309		
intimacy and enjoyment of social activities	287		
Degradation of performances in study or work	508		
Under 18	1169		
18-24	577		
Don't remember	220		

Now in the second step, go through all itemsets of Lk to find two itemsets that are identical. Then the data has been stored in a list CK in a sorted manner and makes a set of CK to avoid repetition. If itemset in Ck belongs to an individual item list, it has been added to list Ct, and its support is updated by 1 using the minimum support new dictionary of items that have been created from an old dictionary. Table. 4 represents the data of two frequent itemsets generated by the apriori algorithm. And Table. 5 represents two frequent data with minimum support.Table.6 and Table. 7 presents the data of three frequent items. And Table 8 represents data with four frequent items.

Table 4: Two frequent attributes

('18-24', 'Intense fear')
('Anxiety', 'Ongoing fears ')
('18-24', 'Ongoing fears ')
('Anxiety', 'Degradation of performances in study or
work')
('18-24', 'Depressions')
('Anxiety', 'Under 18')
('Anxiety', 'Sleep disturbances or Nightmares')

('Anxiety', 'Disrupted work life')		
('18-24', 'Anxiety ')		
('Anxiety', 'Face difficulties with communication')		
('Anxiety', 'Ongoing fears')		
('Anxiety', 'I dont remember')		
('Intense fear', 'Ongoing fears ')		
('Face difficulties with communication',' Under 18')		
(' intimacy and enjoyment of social activities',		
'Ongoing fears')		
('Face difficulties with communication', 'Under 18')		
('Intense fear', 'Under 18')		
('Intense fear', 'Sleep disturbances or Nightmares')		
('Intense fear', 'Ongoing fears')		
('Anxiety ', 'Intense fear')		
('Anxiety ', 'Depressions')		
('Face difficulties with communication', 'I don't		
remember')		

 Table 5: Two frequent attributed with minimum support count

Total participants 2100			
Attribute	Support_count		
('Face difficulties with	287		
communication', 'intimacy and			
enjoyment of social activities')			
('Depressions', 'Face difficulties with	220		
communication')			
('Anxiety', 'Sleep disturbances or	221		
Nightmares')			
('Depressions', 'Disrupted work life')	286		
('Intense fear', 'Under 18')	396		
	••••		
('Anxiety', 'Under 18')	639		
('Ongoing fears', 'Under 18')	595		
(' intimacy and enjoyment of social	287		
activities','Face difficulties with			
communication')			
('Anxiety', 'Ongoing fears')	506		
('Anxiety', 'Intense fear')	418		
('Depressions', 'Under 18')	595		
('Anxiety', 'Depressions')	529		
('18-24', 'Anxiety')	289		

Now traverse through all previous frequent itemsets having two items to find the three items candidate and again check the support count with minimum support and store in another dictionary.

 Table 6: Three frequent attribute set

('Anxiety', 'Intense fear', 'Ongoing fears')		
('Anxiety', 'Depressions', 'Intense fear')		
('Anxiety', 'Intense fear', 'Under 18')		
('Anxiety', 'Intense fear', 'Ongoing fears')		
('Anxiety', 'Depressions', 'Ongoing fears')		
('Anxiety', 'Ongoing fears', 'Under 18')		
('Anxiety', 'Depressions', 'Intense fear')		
('Anxiety', 'Depressions', 'Ongoing fears')		
('Anxiety', 'Depressions', 'Under 18')		
('Anxiety', 'Intense fear', 'Under 18')		
('Anxiety', 'Ongoing fears', 'Under 18')		
('Anxiety', 'Depressions', 'Under 18')		
('Degradation of performances in study or work',		
'Depressions', 'Under 18')		
('Depressions', 'Ongoing fears', 'Under 18')		
('Degradation of performances in study or work',		
'Depressions', 'Ongoing fears')		
('Intense fear', 'Ongoing fears', 'Under 18')		
('Degradation of performances in study or work',		
'Ongoing fears', 'Under 18')		

Table 7: Name of the Table that justifies the values

Total participants 2100			
Attribute	Support <i>count</i>		
('Anxiety', 'Intense fear', 'Ongoing fears')	264		
('Anxiety', 'Ongoing fears', 'Under 18')	220		
('Anxiety', 'Depressions', 'Ongoing fears')	352		
('Anxiety', 'Intense fear', 'Under 18')	286		
('Anxiety', 'Depressions', 'Intense fear')	242		
('Anxiety', 'Depressions', 'Under 18')	397		
('Anxiety', 'Depressions', 'Under 18')			
('Anxiety', 'Depressions', 'Under 18')			
('Degradation of performances in study or work', 'Depressions', 'Under 18')	243		
('Depressions', 'Ongoing fears', 'Under 18')	352		
('Intense fear', 'Ongoing fears', 'Under 18')	220		

Table 8: Name of the Table that	justifies the values
---------------------------------	----------------------

Total participants 2100			
Attribute	Support <i>count</i>		
('Anxiety', 'Depressions', 'Disrupte	ed220		
work-life', 'Ongoing fears')			
('Anxiety', 'Depressions', 'Ongoin	ng264		
fears', 'Under 18')	-		

V.D Association Rule

Total support has been calculated for each itemset in the frequent item list. Then all possible combination of itemsets has been made by splitting them and support has been generated for this combination from the dictionary then it has been added as a rule if the calculated support is greater than minimum confidence and written in a list. Table 9 shows the association rules between different impacts and age groups.

Table 9: Association rules

$\begin{array}{c c c c c c c c c c c c c c c c c c c $	Rules	Confidence	Result Status
Intimacy and enjoyment of social activities'] - >['Face difficulties with Communication'] Accepted ['Under 18'] -> $(0.3829787234042$ ('Depressions'] Rejected ['Depressions'] 553) ['Intense fear'] -> $(0.6763754045307$ Accepted ['Anxiety'] 443) ['Anxiety'] -> $(0.5883720930232$ Accepted ['Anxiety'] -> $(0.4990566037735$ Accepted ['Anxiety', 'Depressions'] $(0.4990566037735$ Accepted ['Anxiety', 'Intense fear'] 849) Rejected ['Anxiety', 'Intense fear'] $(0.3665432612345$ Rejected > ['18-24'] 678)	going fears'] ->(0.6918604651162	Accepted
of social activities'] - (1.0) >['Face difficulties with (1.0) Communication'] (1.0) ['Under 18'] -> (0.3829787234042 Rejected ['Depressions'] 553)		791)	
>['Face difficulties with Communication'] (1.0) ['Under 18'] -> (0.3829787234042 Rejected ['Depressions'] 553) ['Depressions'] 553) ['Intense fear'] -> (0.6763754045307 Accepted ['Anxiety'] 443) ['Anxiety'] -> (0.6028301886792 Accepted [8'] 453) ['Ongoing fears'] -> (0.5883720930232 Accepted ['Anxiety'] 558) ['Anxiety', 'Depressions'] -> (0.4990566037735 Accepted ['Under 18'] 849) ['Anxiety', 'Intense fear'] -> (0.3665432612345 Rejected > ['18-24'] 678)			Accepted
>['Face difficulties with Communication'] Rejected ['Under 18'] -> (0.3829787234042 Rejected ['Depressions'] 553) ['Depressions'] 553) ['Intense fear'] -> (0.6763754045307 Accepted ['Anxiety'] 443) ['Anxiety'] -> (0.6028301886792 Accepted [8'] 453) ['Ongoing fears'] -> (0.5883720930232 Accepted ['Anxiety'] 558) ['Anxiety', 'Depressions'] -(0.4990566037735 Accepted ['Under 18'] 849) ['Anxiety', 'Intense fear'] -(0.3665432612345 Rejected > ['18-24'] 678)		(1.0)	
['Under 18'] -> (0.3829787234042 Rejected ['Depressions'] 553)		(1.0)	
['Depressions'] 553) ['Intense fear'] -> (0.6763754045307 ['Anxiety'] 443) ['Anxiety'] -> (0.6763754045307 ['Anxiety'] 443) ['Anxiety'] -> (0.6028301886792 ['Anxiety'] -> (0.5883720930232 ['Ongoing fears'] -> (0.5883720930232 ['Anxiety', 'Depressions'] -> (0.4990566037735 ['Anxiety', 'Depressions'] -> (0.3665432612345 ['Under 18'] 849) ['Anxiety', 'Intense fear'] - (0.3665432612345 ['I8-24'] 678)			
			Rejected
	pressions	553)	
['Intense fear'] -> (0.6763754045307 Accepted ['Anxiety'] 443) ['Anxiety'] -> ['Under (0.6028301886792 Accepted [8'] 453) 453) ['Ongoing fears'] -> (0.5883720930232 Accepted ['Anxiety'] 558)		•••••	
['Anxiety'] 443) ['Anxiety'] -> ['Under (0.6028301886792) Accepted [8'] 453) ['Ongoing fears'] -> (0.5883720930232) Accepted ['Anxiety'] 558) ['Anxiety', 'Depressions'] - (0.4990566037735) Accepted ['Anxiety', 'Depressions'] -(0.4990566037735) Accepted - - ['Anxiety', 'Intense fear'] 849) ['Anxiety', 'Intense fear'] - - - ['Anxiety', 'Intense fear'] -(0.3665432612345) Rejected - - - ['I8-24'] 678) - - - - - -			
['Anxiety'] -> ['Under (0.6028301886792) Accepted 18'] 453) -> (0.5883720930232) Accepted ['Anxiety'] 558) -> (0.4990566037735) Accepted ['Anxiety', 'Depressions'] - (0.4990566037735) Accepted ['Under 18'] 849) -> (0.3665432612345) Rejected ['Is-24'] 678) -> -> -> -> ->	-		Accepted
18'] 453) ['Ongoing fears'] -> (0.5883720930232 Accepted ['Anxiety'] 558) ['Anxiety', 'Depressions'] - (0.4990566037735 Accepted > ['Under 18'] 849) - ['Anxiety', 'Intense fear'] - (0.3665432612345 Rejected > ['18-24'] 678) -	xiety']		1
['Ongoing fears'] -> (0.5883720930232 Accepted ['Anxiety'] 558) ['Inxiety', 'Depressions'] - (0.4990566037735 Accepted ['Under 18'] 849) ['Anxiety', 'Intense fear'] - (0.3665432612345 Rejected > ['18-24'] 678) 678) - (0.3665432612345) - (0.3665432612345)	xiety'] -> ['Under(Accepted
['Anxiety'] 558) ['Anxiety', 'Depressions'] - (0.4990566037735 Accepted > ['Under 18'] 849) - ['Anxiety', 'Intense fear'] - (0.3665432612345 Rejected > ['18-24'] 678) -	aning from?]		Assented
['Anxiety','Depressions'] - (0.4990566037735 Accepted > ['Under 18'] 849) ['Anxiety','Intense fear'] - (0.3665432612345 Rejected > ['18-24'] 678)			Accepted
> ['Under 18'] 849) ['Anxiety','Intense fear'] - (0.3665432612345 Rejected > ['18-24'] 678)	xiety 'Donrossions'	330)	Accorted
['Anxiety','Intense fear'] - (0.3665432612345 Rejected > ['18-24'] 678)	Inder 18'		Accepted
> ['18-24'] 678)	-	/	D 1
			Rejected
Anxiety' Angoinging (() 79/8/73404755) Rejected		,	D: (1
	xiety', ongoinging (Rejected
			A seconda d
	·		Accepted
> ['Anxiety'] 268) ['Uder18']- (0.3829787234042 Rejected			Paiaatad
['Depressions'] (0.3629767234042 Rejected			Rejected
		,	
		•••••	
['Depressions', 'Under (0.611111111111 Accepted	pressions' 'Under(
[18'] -> ['Anxiety'] [112)			Accepted
['Anxiety','Ongoing (0.5674352345678 Accepted		,	Accepted
fears'] -> ['Depressions'] 934)	'] -> ['Depressions']		recepted
···· · · · · · · · · · · · · · · · · ·			

VI. FP-Growth Algorithm Based Mining

Unlike the apriori technique, the FP-growth finds frequent itemsets without generating candidates. The first frequent-pattern tree or FP tree has been created compressing the database contain frequent items (L. Zhichun *et al.*, 2008). The FP-growth algorithm maintains the information of associations between itemsets and compresses the database to generate an FP tree (C. Jun et al., 2013). The main technique of FP-Growth does not generate candidate itemsets in the process of mining and improves efficiency.

VI.A FP-Growth Based Rule Mining

Minimal support for every item is 200 and minimum confidence is 40 percent. First, a list has been created based on the support count of the items in the item list, and then the most important part is to arrange the itemsets in ascending order based on the support count.

VI.B Building FP Tree

To construct an fp tree null have been taken as the root node. Now we every itemset have been compared with last table and arrange in descending order and now all items are added as the left child of the root node. Now next itemsets have been checked and if the items are present in the child node of root then incremented it otherwise add it as a new child. This process continued for every item in an itemset and finally for all itemsets in the database.

VI.C Conditional Database

After constructing the fp tree, the conditional database has been created. for conditional database least support count item considered first. and find the path of traversing to the root node to that node. and all items have been written on a list along with their support count. Now a frequent itemset table is generated for the conditional leaf. And all item less than minimum support count has been removed and rest of data appended in a list to generate a frequent pattern

VI.D Steps Involved in the Experiment

We have used several python libraries such as pandas, numpy, .csv, collection for our experimental work. Below is the algorithmic approach that we followed in our experiment to find frequent impact items from our data list.

Input: Datasets in CSV format and threshold value Output: Frequent pattern and conditional fp tree //display the fp tree or conditional fp tree in nested list FUNCTION fp tree list(item,frequency,parent node, child node linking_pointer) Show the name and frequency of items. IF length of Cn>0 then show length; FOR total Cn: display the values; //For any children of the node, call the function recursively Call fp tree list(); END FOR; END IF: //Writes the frequent itemsets to a CSV file FUNCTION to file(data): open(output file name, "w"); writer <- csv.writer(f, delimiter=',')</pre> FOR row in data: writer.writerows([[row]]) **END FUNCTION** END FOR //The most recent node is linked to the previous node with same name FUNCTION same_item_update(same_item, current node): # Traversing WHILE (same_item.link != None): same_item <- same_item.link</pre> **END WHILE** same item.link <- current node **END FUNCTION**

After that first database scan occurred and scan to create the frequent item dictionary and deleted the values below a threshold value. Again the database scanned the second time and sort the item according to their frequency also if the twoitem have the same frequency we have arranged them alphabetically. And then it was sent to create an fp tree and the below algorithm shows the processes and it works recursively.

// function recursively creates the FP-Tree for each itemset.

FUNCTION fp_tree_creation(initial_node, itemsets, same_item): IF child is present init_node.child.freq++ ELSE create new node for child and add to its Pd END IF-ELSE IF similar_item != new node then update table ELSE Traverse till the last similar node, and update the new node END IF-ELSE IF length(itemsets) > 1: call fp_tree_creation(initial_node, itemsets, same_item) END FUNCTION

Again the above algorithm has been run with an extra condition IF frequent items are similar: no update in the conditional tree. Now a conditional FP tree has been generated by using a table found from the above algorithm to find frequent items pattern in the FP growth approach. A conditional FP tree has been created for every item in the table and itemsets below the threshold value have been removed.

FUNCTION

overall_frequent_pattern(same_items,threshold) //pass the table data and threshold value as argument. FOR key, value in same_items.datasets: go through every items in previous table; WHILE (value!= null) initialize Cd=value & find frequency; WHILE Cd.Pd!= None: then traverse through child node to parent node; and append the name and value; END FOR

//After complete the particular value in a link then the next link will be generated and the whole path is added to the conditioning path. A frequent itemset dictionary is created for the child node. OUTER LOOP FOR r in condition_base: INNER LOOP FOR column in a row: IF column[0] not in Cd_frequency: Cd_Frequency[col[0]] = col[1] ELSE: Cd_Frequency [col[0]] = Cd_Frequency [col[0]] +col[1] END INNER FOR

END OUTER FOR

IF Cd_Frequency< threshold_value: Remove the item; END IF //For every transaction in the condition_base, the items are stored OUTER LOOP FOR row in condition_base: generate a list of the frequent item; INNER LOOP FOR column in a row: IF col[0] in Cd_Frequency: stores only the name of the item stores both name and frequency END INNER LOOP END OUTER LOOP END FUNCTION

Table. 10 represents the frequent pattern of data on the conditional database generated by the FP tree. Table. 11 represents the frequent pattern of data to generate strong association rules with a minimum confidence value.

Table 10:	Frequent	pattern of data
-----------	----------	-----------------

* *
"[' Intimacy and enjoyment of social activities',
'Face difficulties with communication
['18-24']
['Anxiety ']
['Degradation of performances in study or work']
"['Intense fear', 'Anxiety', 'Under 18']"
"['Intense fear', 'Anxiety']"
"['Intense fear', 'Under 18']"
"['Ongoing fears', 'Anxiety', 'Under 18']"
"['Ongoing fears', 'Anxiety']"
['Ongoing fears']
"['Ongoing fears', 'Anxiety', 'Under 18']"
['Sleep disturbances or Nightmares']
['Under 18']
"['Intense fear', 'Anxiety', 'Under 18']"
(' intimacy and enjoyment of social activities',
'Ongoing fears')
"['Intense fear', 'Under 18']"
"['Ongoing fears', 'Anxiety']"

_	A
	У

Rules	Confidence	Status
('Anxiety',	(0.64705882352	Accepted
'Depressions') (357) —	94118)	
> Under 18 (987)		
('Anxiety', 'Under 18') ((0.57894736842	Accepted
399) —> Depressions (10527)	
651)		
('Depressions', 'Under	(0.61111111111	Accepted
18') (378)> Anxiety	11112)	
(735)		
Anxiety (735) —>	(0.54285714285	Accepted
Under 18 (987	71428)	
Under18(987)->Anxiety((0.40425531914	Accepted
735)	893614)	_
Intense fear (399) —>	(0.52631578947	Accepted
Anxiety (735)	36842)	
Intense fear (399) —>	(0.63157894736	Accepted
Under 18 (987)	8421)	
Depressions (651) ->	(0.58064516129	Accepted
Under 18 (987	03226)	
Anxiety (735) ->	(0.48571428571	Accepted
Depressions (651)	42857)	
Depressions (651) ->	(0.54838709677	Accepted
Anxiety (735)	41935)	
Face difficulties with	(0.71428571428	Accepted
communication (294)	57143)	
> intimacy and		
enjoyment of social		
activities (210		
Ongoing fears (567) —	(0.51851851851	Accepted
>Under 18 (987)	85185)	
Ongoing fears (567) —	(0.40740740740	Accepted
> Anxiety (735)	74074)	

Table 11: Association rules from the FP-Growth algo.

VII. Research Question

Women of different ages have been considered for this research. however, the teenager is the main victim of several types of harassment. For our experiment, we have asked several questions to women of several ages via an online questionnaire and also in hard format by sharing a questionnaire form with them. We have collected data from a different area of Bangladesh. We have investigated several impacts of harassment on women in their life. In this regard, we have investigated below research question for our findings.

RQ1: At what age women mostly face harassment?

RQ2: What are the main impacts they face when being harassed?

RQ3: What are the relation between the age group and several impacts?

VIII. Experimental Results and Discussions

We have used several python predefined libraries such as numpy, pandas, matplotlib, and apyori. CSV formatted data import to the system with help of python predefined library pandas. At first, data was represented as pandas data frame format and then it is converted in list format with the help of numpy library for making the data compatible with python Then apriori and fp growth algorithm have been applied to the data set. In Fig.2, we organize all impacts based on the frequency of occurrences by using minimum support value. Fig.3 shows the age frequency of respondents and represents the period when they mostly face harassment. Based on our research it is clear that teenagers, age below 18, are most vulnerable to harassment. Based on our experiment, we have shown the relationship between impacts and respondent age. From Fig. 4, it is clear that impacts mostly dominate over the teenager and respectively to other age groups. Fig. 5 shows the graph of association between several harassment impacts and age groups. Several impacts made strong association rules among them and with age groups generated by association rule mining. From both association rules generated by the Apriori technique and FP-Growth technique, it is clear that the most vulnerable age group is the teenager that faces harassment most. It is also shown that anxiety, depressions, intense fear, face difficulties in communication are the most frequent impacts that happened, and generate strong association rules. According to association rules, it is also shown that many respondents face of multiple impacts because harassment. According to the results generated by the algorithm, it is shown that anxiety, depressions, ongoing fear have a strong association with age group under 18 individually, and again these impacts made association with other frequent impacts and with age group. In fig.6, the graph represents the association rules with minimum support and minimum confidence value, and with our actual value, some more random value is used to visualize the graph appropriately.

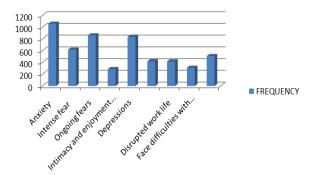


Figure 2: All impacts are based on the frequency of occurrences by using minimum support value.

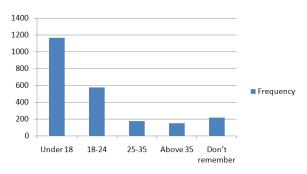


Figure 3: Frequency of impacts by age.

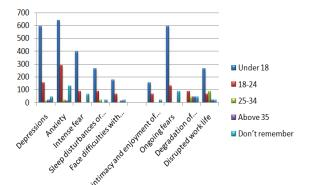


Figure 4: Flow diagram of the collected data

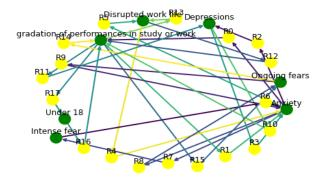


Figure 5: Connectivity of association between

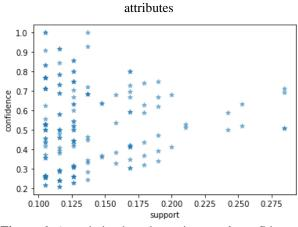


Figure 6: Association based on min_sup. & confidence

IX. Performance Analysis of Apriori and FP-Growth

Several parameters have different impacts on performance of both algorithms. The the parameters are broadly divided as minimum support value, the number of datasets, length of the individual dataset, and the number of individual data. Mostly FP Growth algorithm shows better performance than the Apriori algorithm. There are no candidate generation procedures in the FP Growth algorithm rather it creates an FP tree structure to store the items or data. When the number of datasets increased time taken for processing increased for both algorithms although Apriori cost more time than FP Growth(Fig. 7). The length of individual datasets also impacts the performance of both algorithms. The processing time increased linearly with the increase of the dataset in case of FP Growth but increased exponentially in the Apriori algorithm which cost much more time in processing data. It is shown that the minimum support threshold value also affects the performance considerably in both algorithms (Fig. 8). On the other hand, the FP Growth takes more memory than Apriori because of its fp tree construction and construction of recursive conditional FP Tree. The increasing of number datasets increased memory consumption in both algorithms. The length of datasets increased the consumption of memory in the case of both algorithms and variation of data has less impact on memory. Additionally, the minimum support threshold caused less memory consumption.

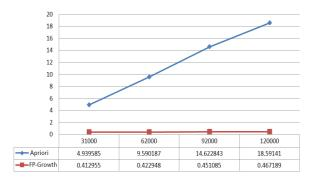
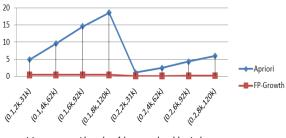


Figure 7: Time performance based on the number of attributes



minimum support with number of datasets and total data in datasets

Figure 8: Time performance based on minimum support

X. Conclusions

Sexual harassment occurred to the teenager mostly. Most school and college-going girls are the main victims of harassment. They face harassment in public transport, street, in-home, and in their institutes also. types of harassment and types of impacts differ based on the age of the victim. It is also clear that impacts are severe when the victim is a teenager. However, Our research has considered limited data with limited respondents also the coverage area is limited. On the other hand, the algorithms we used have several drawbacks to deal with. In the future, we will work with large volume data and other functionalities of association rule mining algorithms.

References

- A. J. Begum, Branch Manager, SAJIDA Foundation.
 "THOUGHTS ON SEXUAL HARASSMENT" (18Dec.,2018)[Online].<Avaiable:https://www.saji dafoundation.org/sexual-harassment-and-torture/>. Accessed: 30 June 2020
- B. Sivertsen, M. B. Nielsen, Ida E. H. Madsen, M. Knapstad, K. J. Lønning, M. Hysing(2019),

"Sexual harassment and assault among university students in Norway: a cross-sectional prevalence study" BMJ Open. 2019; 9(6): e026993. Published online 2019 Jun 9. doi: 10.1136/bmjopen-2018-026993.

- C. Harnois, JL. Bastos, (2018). "Discrimination, Harassment, and Gendered Health Inequalities: Do Perceptions of Workplace Mistreatment Contribute to the Gender Gap in Self-reported Health?". Journal of Health and Social Behavior. 59(1): 283– 299. doi:10.1177/0022146518767407. PMID 29608325.
- C. Jun and G. Li, "An improved FP-growth algorithm based on item head table node," Information Technology, vol. 12, pp. 34- 35, 2013.
- G. Shankar, L. Bargadiya, 2013, A New Improved Apriori Algorithm For Association Rules Mining, international journal of engineering research technology (IJERT) Volume 02, Issue 06, June 2013.
- H. B. Philips, L. Chuck (November 3, 1991). "Sexual Harassment Claims Confront Music Industry: Bias: Three record companies and a law firm have had to cope with allegations of misconduct by executives". LA Times. Archived from the original on 21 September 2013. Retrieved 22 July 2020.
- H. B. Philips, L. Chuck (March 5, 1992). "Anita Hill of Music Industry' Talks : * Pop music: Penny Muck, a secretary whose lawsuit against Geffen Records sparked a debate about sexual harassment in the music business, speaks out in her first extended interview". LA Times. Retrieved February 11, 2020.
- H. Z. Dahlqvist, E. Landstedt, R. Young, K. G. G°adin (2016) "Dimensions of Peer Sexual Harassment Victimization and Depressive Symptoms in Adolescence: A Longitudinal Cross-Lagged Study in a Swedish Sample"J Youth Adolesc.; 45: 858–873. Published online 2016 Feb 24. doi: 10.1007/s10964-016-0446-x.
- H. Mclaughlin, C. Uggen, A. Black- stone(2018) "the economic and career effects of sexual harassment on working women", gend soc. 2017 Jun; 31(3): 333–358. published online 2017 may 10.doi:10.1177/0891243217704631.
- J. Pudelek(2019) "Violence against women , Women and work, Womenworkers, unite!". https://actionaid.org/news/2019/80-garmentworkers-bangladesh-have- experienced-orwitnessed-sexual-violence-UN Women, HDRC (2013). Situational Analysis of Sexual Harassment

at Tertiary Level Education Institutes in and Around Dhaka.

- J. M. Wolff, K. M. Rospenda, A. S. Colaneri(2018) "Sexual Harassment, Psychological Distress, and Problematic Drinking Behavior among College Students: An Examination of Reciprocal Causal Relations", J Sex Res. 2017 Mar-Apr; 54(3): 362– 373. Published online 2016 Mar 16. doi: 10.1080/00224499.2016.1143439.
- J. Shaughnessy, E. Zechmeister, Z. Jeanne, (2011). Research methods in psychology (9th ed.). New York, NY: McGraw Hill. pp. 161–175.
- J. Han, M. Kamber, Data Mining: Concepts and Techniques, China Machine Press, Beijing, China, 2001, translated by: F. Ming, M. Xiaofeng.
- K. F. Maria, V. H. Jørgen, T. A. Per, P. F. Anna, K. Susie, (2017) "Workplace sexual harassment and depressive symptoms: a cross-sectional multilevel analysis comparing harassment from clients or customers to harassment from other employees amongst 7603 Danish em- ployees from 1041 organizations", BMC Public Health. 2017; 17: 675. Published online 2017 Sep 25. doi: 10.1186/s12889-017-4669-x.
- L. Zhichun and Y. Fengxin, "An improved frequent pattern tree growth algorithm," Applied Science and Technology, vol. 35, no. 6, pp. 47-51, 2008.
- M. A. Paludi, R. B. Barickman, (1991). "Definitions and incidence of academic and workplace sexual harassment". Academic and workplace sexual harassment: a resource manual. Albany, NY: SUNY Press. pp. 2–5. ISBN 9780791408308.
- M. Duggan, (July 11, 2017). "Online Harassment". Pew Research Center. Archived from the original on 1 February 2020. Retrieved 11 February 2020.
- M. Z. AHMED(2014) "Nature and prevalence of sexual harassment in public and private universities of Bangladesh" 11th International Conference, Dhaka, Bangladesh December 5-7, 2014

- M. L.Williams(1997), "Discovering the hidden secrets in your data - the data mining approach to information", Information Research, Vol. 3 No. 2, September 1997. J. Han, M. Kamber (2001). Data mining: concepts and techniques. Morgan Kaufmann. p. 5. ISBN 978-1-55860-489-6.
- Q. F. Begum, R. N. Ali, M. N. Hossain, S.B. Shahid(2011)" Harassment of women garment workers in Bangladesh" doi:10.3329/jbau.v8i2.7940
- R. Agrawal, T. Imirlinksi, A. Swami. "Mining association rules between sets of items in large databases". In Proceedings of the 1993 ACM SIGMOD International Conference on Management of Data, pages 207–216, 1993.
- R. Manjoo(2014), "Report of the Special Rapporteur on violence against women and its causes and consequences".[Online]. <Available at: https://www.right-docs.org/doc/a-hrc-20-16/>. Accessed: 12 April 2020
- S. Khatun. "How we combated violence against women in 2019" The Dailystar news, 29 Dec.,2019,https://www.thedailystar.net/opinion/ne ws/how-we-combated-violence-against-women-2019-1846438. Accessed : 11 March 2020
- T. Skoog, K. H. Gattario, C. Lunde (2019), "Study protocol for PRISE: a longitudinal study of sexual harassment during the transition from childhood to adolescence" BMC Psychol. 2019; 7: 71. Published online 2019 Nov 12. doi: 10.1186/s40359-019-0345-5
- T. K. Kim, H. C. Lee, S. G. Lee, K-T Han,and E-C Park2 "The influence of sexual harassment on mental health among female military personnel of the Republic of Korea Armed Forces",J R Army Med Corps. 2017 Apr; 163(2): 104–110. Published online 2016 Apr 15. doi: 10.1136/jramc-2015-000613.